

# Hazard Assessment in the Era of Big Data

Alexandra Maertens, Ph.D.

Toxicologist, Consortium for Environmental Risk Management Green Toxicology @ Johns Hopkins Bloomberg School of Public Health

# **Changing The Paradigm**

- •Regulatory approaches to chemical hazard have been focused on "black box" animal assays
- Protects against hazard but only very slowly example asbestos, BPA
  Provides little mechanistic information to guide molecular design
  Assumes humans are 70 kg rats
- Impossible to cope with the numbers of new chemicals being produced





Image from: http://antidote-europe.org

# **Changing The Paradigm**

- •Regulatory approaches to chemical hazard have been focused on "black box" animal assays
- Protects against hazard but only very slowly example asbestos, BPA
  Provides little mechanistic information to guide molecular design
- •Assumes humans are 70 kg rats


Impossible to cope with the numbers of new chemicals being produced



You mean it's 2019 and they are still using methods from the early 20th century?

Image from: http://antidote-europe.org

- In vitro testing
  - In vitro tests act as drop-in replacements for animal tests BCOP for Draize tests
    - < 5 per cent of tests in ECHA
  - In vitro tests for mechanism Ames test for mutagenicity
- In silico predictions
  - Several models exist that are widely used Toxtree, SimCyp (FDA) to predict metabolism, but mostly for screening purposes
- Read-across/QSAR
  - 80 per cent of ECHA dossiers use read-across for at least one end point and approximately 20 per cent of endpoints
  - 1 per cent use QSAR



### **Case study: Skin Sensitization**

# Skin sensitization is an allergic response upon contact to a substance

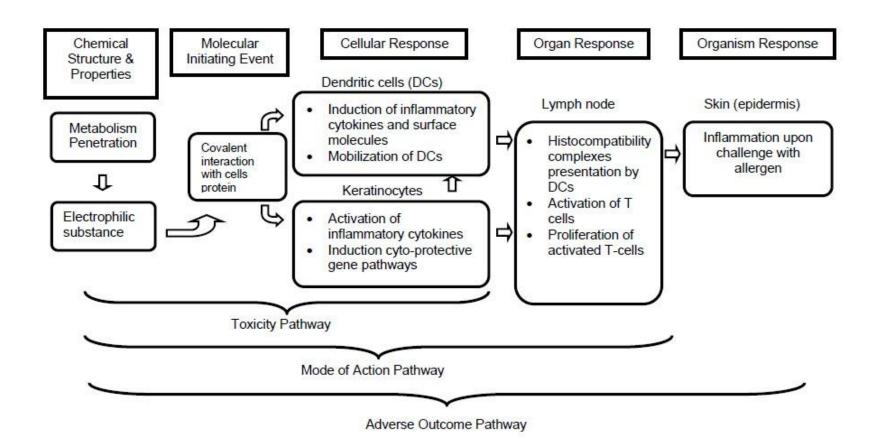




### What is sensitization and why is it important?

- 15-20% of the general population suffers from contact allergy (Thyssen et al., 2007) prevalence may be increasing
- US Bureau of Labor Statistics (BLS) data shows that occupational skin diseases currently account for 10-15% of all occupational illness
- Occupational contact dermatitis is particularly prevalent in the personal services industry, with an estimated prevalence of 1.2% percent, e.g., in the beauty/ haircare industry (Warshaw et al., 2012),
- High prevalences in the petrochemical, rubber, plastic, metal and automotive industries (McDonald et al., 2006).
- Many chemicals used in occupational settings have NOT been tested for skin sensitization potential prior to TSCA 21, only one in eight premarketing notifications to EPA is submitted with any toxicological data.
- However, EPA has of late been very proactive about sensitization

### Skin sensitization: Mechanism



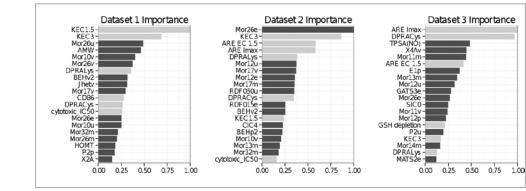
OECD. (2012). The Adverse Outcome Pathway for Skin Sensitisation Initiated by Covalent Binding to Proteins Part 1: Scientific Evidence. [Series on Testing and Assessment No.168 ENV/JM/MONO(2012)10/PART1

# **Integrated Testing Strategy**

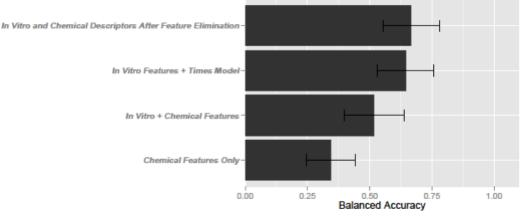
- Use machine learning to combine multiple sources of information at each point of the AOP
- 145 chemicals with LLNA testing (reference classification) and additional *in vitro* and *in chemico* tests
  - ARE induction
  - Cytotoxicity
  - Direct Peptide Reaction Assay

### **Integrated Testing Strategy**

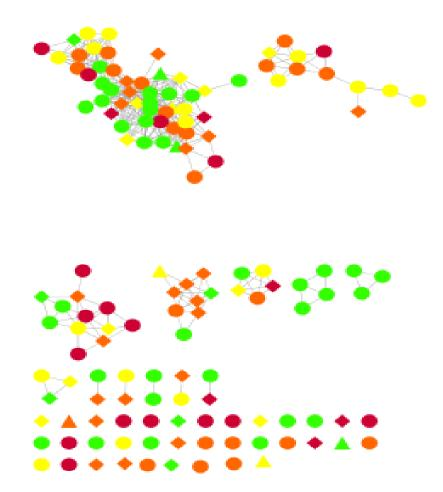
- Variable importance consistently included *in vitro* assays in the top
- More data is not always better; accuracy improved by <u>reducing</u> features
- Using in vitro and chemicals descriptors achieved 80 percent accuracy



#### Dataset 1 Feature Transformation Balanced Accuracies



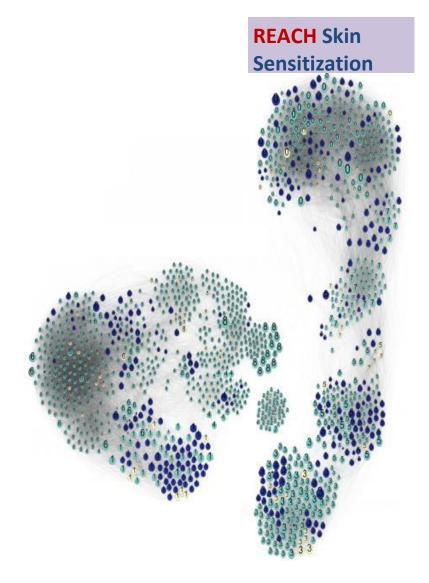
### **Chemical Similarity and Skin Sensitization**



- Tanimoto distance was used to calculate chemical similarity
- Each chemical with more than 70 percent similarity was linked in a map
- Many chemicals that are structurally similar have different potential as sensitizers
- Many chemicals in the dataset have no similar neighbors

Red = Extreme Orange = Strong Yellow = Moderate Green = Weak/Non

# **Chemical Similarity and Skin Sensitization**



Skin sensitization: Simple classification by nearest neighbor


### Skin sensitization: Simple classification by nearest neighbor

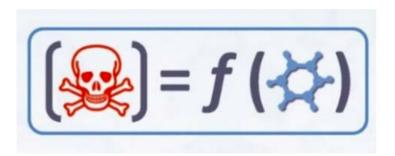
Min. Similarity	Chemicals	Accuracy
0.95	525	0.92
0.9	1189	0.85
0.85	1738	0.84
0.75	2288	0.80




Accuracies better than different animal guideline tests against each other


# **Chemical Similarity and Skin Sensitization**





# **Chemical Similarity and Skin Sensitization**







Tab. 1: Classification agreement on chemicals with at least two sensitization studies in REACH dossiers from 2008-2014 Studies found by searching for all studies with *studytype* = Buehler, GPMT, Patch-Test or LLNA.

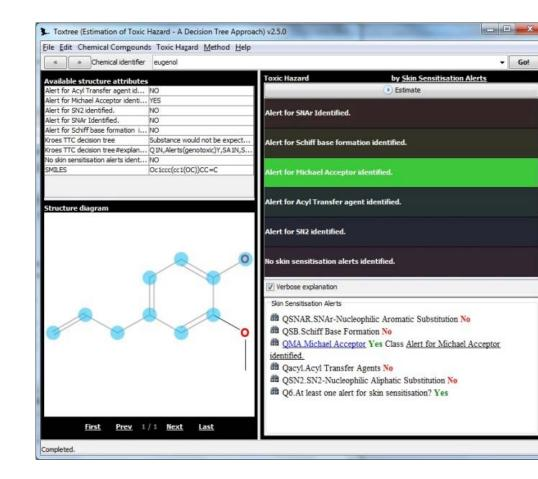
	Buehler	GPMT	Patch-test	LLNA	pig
Buehler	95.1% (344 chem.)	91.8% (364 chem.)	87.8% (58 chem.)	76.8% (212 chem.)	
GPMT		93% (624 chem.)	90.5% (107 chem.)	77.4% (403 chem.)	77%
Patch-test			92.1% (24 chem.)	78.3% (40 chem.)	
LLNA				88.5% (296 chem.	Mouse
		1			<b>89%</b> <sup>15</sup>

Guinea

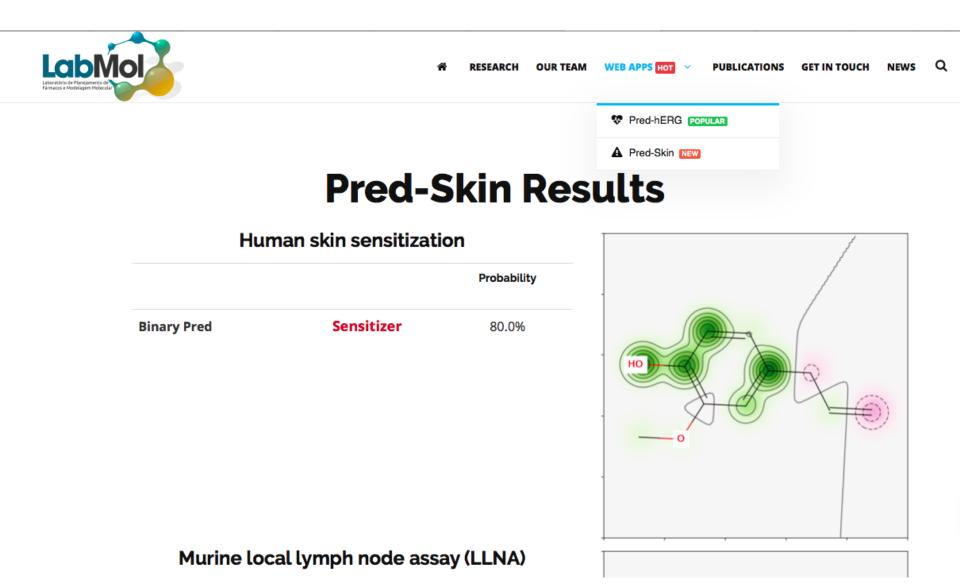
	SKIN SENSITIZATION MODELS						
Model	Availability	Methodology	Results				
PredSkin	Free	QSAR	Predicts whether chemical will be a skin sensitizer (Binary results for human prediction)				
Toxtree	Free	Structural Alerts	Identifies structural alerts within target chemical				
OECD QSAR Toolbox	Free	Read-Across/QSAR	Predicts whether chemical will be a skin sensitizer (Binary results)				
Danish QSAR Database	Free	Battery algorithm based on three individual QSAR models <sup>#</sup>	Predicts whether chemical will be a skin sensitizer (Binary results for human prediction)				
CAESAR (VEGA)	Free	QSAR	Predicts whether chemical will be a skin sensitizer (Binary results)				
UL's REACHAcross <sup>TM</sup>	Commercial	QSAR/ Read-Across	Predicts whether chemical will be a skin sensitizer (Binary results)				
TIMES-SS	Commercial	QSAR/ Skin Metabolism Simulation	Predicts whether chemical will be a skin sensitizer (Results provided in potency scale: strong sensitizer, weak sensitizer, non- sensitizer)				

### **Toxtree: Structural Alerts**

- Advantages:
  - Any chemical can be analyzed for the key features
  - Provides a possible mechanism
- Disadvantages:
  - "Skin sensitization alert" or
     "Skin sensitization reactivity domain"?
- High amount of false positives
  - -approx. 30 percent of chemicals are Michaels acceptors



### PredSkin



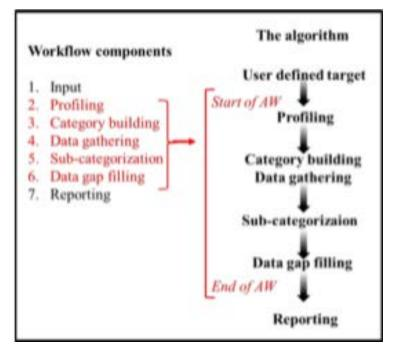
### PredSkin

### • Advantages:

- Simple to use
- Based on human data, but also provides prediction for LLNA as well as DPRA
- Includes probability estimate
- Provides batch mode
- Disadvantages:
  - Highly sensitive, not as specific

## **OECD QSAR Toolbox**

- QSAR Toolbox is very powerful, but there is a learning curve - Windows only
- Includes an automated workflow for data gap filling for skin sensitization
- OECD QSAR Toolbox has a large data set of analogs with LLNA and GPMT data

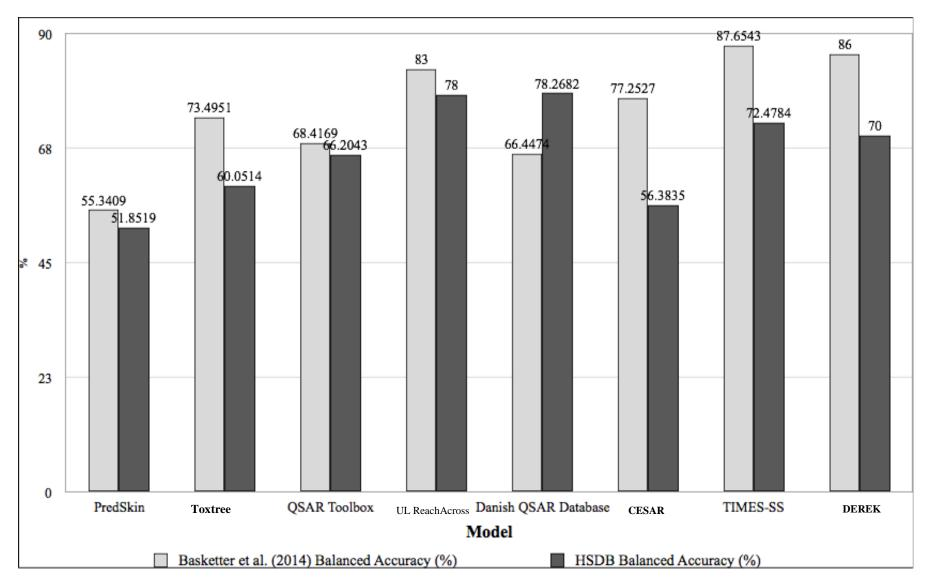


### **OECD QSAR Toolbox**

### • Advantages:

- Highly accurate if you have similar analogs in the data set and an obvious chemical category
- Includes potential metabolites
  Batch mode
- Disadvantages:
  - Does not give a probability estimate
  - Minimal coverage

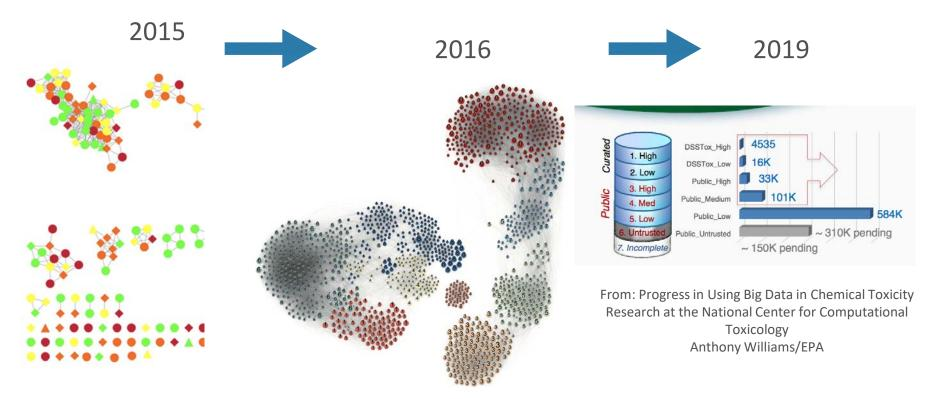
### **Model Accuracy**



### Which model should I use for a hazard assessment?

- You need to know about any *potential* alerts for skin sensitization from ToxTree but structural alerts are low information
- PredSkin can alert you to potential instances where human and LLNA data diverge
- If you there are adequate analogs, the OECD QSAR Toolbox will make a highly accurate prediction
- Accuracy is *highly dependent* on how similar your target chemical is to the data set

#### **Future Directions: Big Data**



#### Provider: T.E.S.T.

🛓 Download Summary 👻

Property	Experimental Value	Consensus	Hierarchical clustering	Single model	Group contribution	Nearest neighbor
96 hour fathead minnow LC50		2.278 -Log10(mol/L) 590.987 mg/L	2.455 -Log10(mol/L) 393.459 mg/L	2.101 -Log10(mol/L) 887.682 mg/L		
48 hour D. magna LC50						
18 hour T. pyriformis IGC50						1.421 -Log10(mol/L) 4256.145 mg/L
Dral rat LD50		2.410 -Log10(mol/kg) 435.705 mg/kg	1.966 -Log10(mol/kg) 1213.489 mg/kg			2.855 -Log10(mol/kg 156.441 mg/kg
Bioaccumulation factor						0.639 Log10 4.351
Developmental toxicity		true	true	true		true
Ames mutagenicity		true	true			true
Estrogen Receptor RBA						-3.440 Log10 3.631*10^-4
Estrogen Receptor Binding		false	false	false	false	false
Normal boiling point		185.1 °C	232.6 °C		177.0 °C	145.7 °C
Melting point		3.5 °C	-8.6 °C		49.6 °C	-30.7 °C
Flash point						
/apor pressure						-0.579 Log10(mmHg) 0.264 mmHg
Density		1.425 g/cm <sup>a</sup>	1.506 g/cm <sup>3</sup>		1.344 g/cm <sup>3</sup>	1.425 g/cm <sup>3</sup>

#### Provider: T.E.S.T.

🛓 Download Summary 💌						
Property	Experimental Value	Consensus	Hierarchical clustering	Single model	Group contribution	Nearest neighbor
96 hour fathead minnow LC50		2.278 -Log10(mol/L) 590.987 mg/L	2.455 -Log10(mol/L) 393.459 mg/L	2.101 -Log10(mol/L) 887.682 mg/L		
48 hour D. magna LC50						
48 hour T. pyriformis IGC50						1.421 -Log10(mol/L) 4256.145 mg/L
Oral rat LD50		2.410 -Log10(mol/kg) 435.705 mg/kg	1.966 -Log10(mol/kg) 1213.489 mg/kg			2.855 -Log10(mol/kg) 156.441 mg/kg
Bioaccumulation factor						0.639 Log10 4.351
Developmental toxicity		true	true	true		true
Ames mutagenicity		true	true			true
Estrogen Receptor RBA			Racad	on choc	ific	-3.440 Log10 3.631*10^-4
Estrogen Receptor Binding		false	fa Daseu	on spec		false
Normal boiling point		185.1 °C	Based	warning	as?	145.7 °C
Melting point		3.5 °C	-8.6 °C		49.6 °C	-30.7 °C
Flash point						
Vapor pressure						-0.579 Log10(mmHg) 0.264 mmHg
Density		1.425 g/cm <sup>3</sup>	1.506 g/cm <sup>3</sup>		1.344 g/cm <sup>3</sup>	1.425 g/cm <sup>3</sup>

#### Provider: T.E.S.T.

🛓 Download Summary 👻

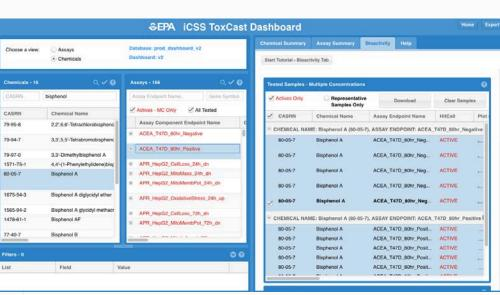
Property	Experimental Value	Consensus	Hierarchical clustering	Single model	Group contribution	Nearest neighbor
96 hour fathead minnow LC50		2.278 -Log10(mol/L) 590.987 mg/L	2.455 -Log10(mol/L) 393.459 mg/L	2.101 -Log10(mol/L) 887.682 mg/L		
8 hour D. magna LC50						
48 hour T. pyriformis IGC50						1.421 -Log10(mol/L) 4256.145 mg/L
Dral rat LD50		2.410 -Log10(mol/kg) 435.705 mg/kg	1.966 -Log10(mol/kg) 1213.489 mg/kg			2.855 -Log10(mol/kg) 156.441 mg/kg
Bioaccumulation factor			$\langle \rangle$		1	0.639 Log10 4.351
Developmental toxicity		true	true	true		true
Ames mutagenicity		true	true			true
Estrogen Receptor RBA				$\backslash$		-3.440 Log10 3.631*10^-4
Estrogen Receptor Binding		false	false	false	false	false
Normal boiling point		185.1 °C	232.6 °C		1:	145.7 °C
Melting point		3.5 °C	-8.6 °C		- A	-30.7 °C
Flash point						
/apor pressure				Te	×	-0.579 Log10(mmHg) 0.264 mmHg
Density		1.425 g/cm <sup>3</sup>	1.506 g/cm <sup>3</sup>	1 50		1.425 g/cm <sup>3</sup>

ouiouiuiu

- ToxCast has data on over 1,800 chemicals- including industrial and consumer products, food additives, and potentially "green" chemicals that could be safer alternatives to existing chemicals.
- ToxCast screens chemicals in over 700 high-throughput assays that cover a range of high-level cell responses and approximately 300 signaling pathways.



- Data can be downloaded or accessed through the iCCS ToxCast Dashboard or Pubchem
- Can potentially evaluate mixtures (e.g. environmental contaminants of waste water)
- Used very cautiously in hazard assessments



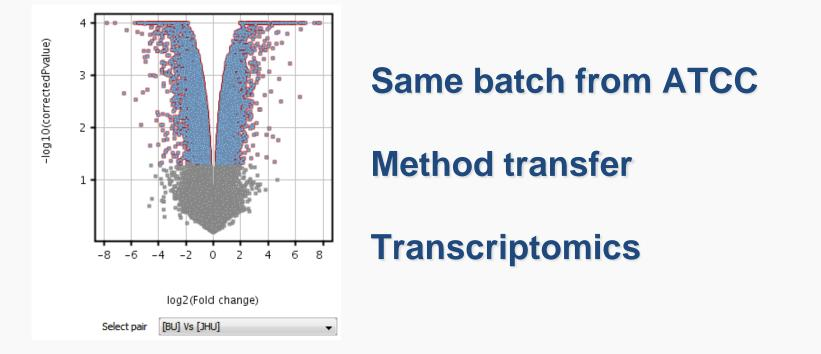
### **HTS Strengths**

- Human Assays
  - Eliminates need for animal to human extrapolation
  - Eliminates need for animal testing
- Bulk chemical testing and analysis

### **HTS Weaknesses**

- Prominent amount of false positives
  - Statistical Validations
  - Certainty of assays
  - Physical Properties this is extremely important for nanomaterials
- Lacks ADME (Absorption, Distribution, Metabolism, and Excretion)
  - Microsomal S9 Inserts
- Translating HTS to Adverse Outcome Pathway (AOP) problematic with regard to resources needed
- Cytotoxicity false negatives/false positives

### **Comparison of MCF-7 in two laboratories**



negative controls, 4h, gene level, n = 3 / group

3			115	
				88 88
9.6	686666	~]		
* * * * *	888	, 684	o, 8	·
			@ @ <b>3</b>	

### Karyotyping



#### Extent of deviations from normal genome

Classification	Kilobases	Percentage of genome
Losses	4587603	51.2%
Deletions	667374	7.5%
Amplifications	26904	0.3%
Gains	2587093	28.9%
Normal	871166	9.7%
Centromeres	217339	2.4%
Total Abberations	7868974	87.8%
All Entries	8957479	

SurePrint G3 ISCA CGH+SNP Microarray Kit, 4x180K 115234 CGH features.2440 CGH replicate probes, 59647 SNP features

reference mapping: caucasian female human reference DNA

Kleensang et al., Nature Sci Rep, 2016

### **Future Directions**

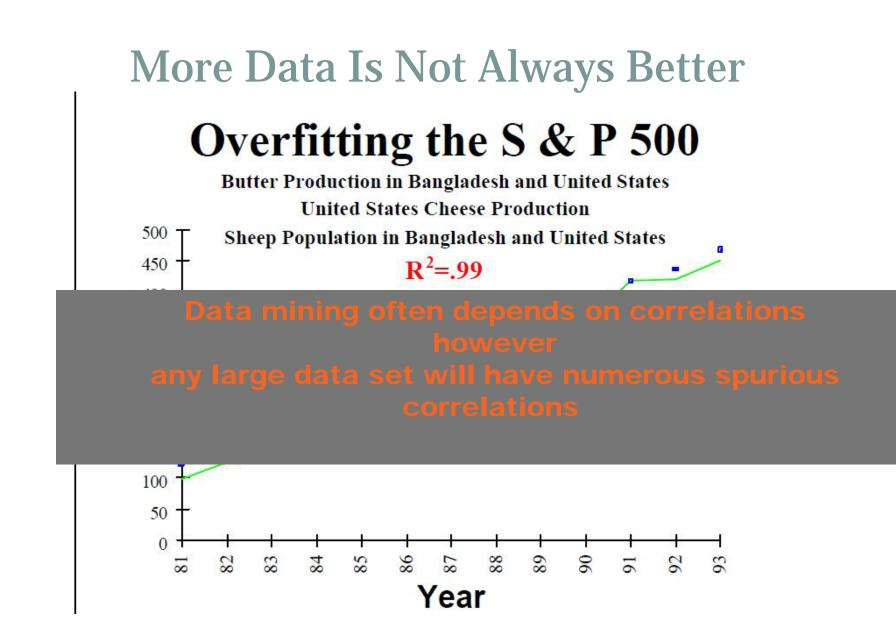
- Machine learning can already predict human skin sensitization with an accuracy similar to testing approaches just based on structural features; further improvement will require incorporating *in vitro* or much larger data sets
- It will be difficult to reproduce this success with other endpoints, although progress is being made
- The "Limiting Reagent" is human data we can't test new chemicals on humans for ethical reasons
   ... except we do

### **Future Directions**

- We need better surveillance and reporting of human exposure before we can really model and predict human phenotypes
- Existing models may be poorly suited for newer chemicals that are likely to be economically important
  - Biobased chemicals
  - Nanomaterials
- "Big data" based on models are already work well for screening; they will soon be key component of any hazard assessment



From: Leinweber, David J. Nerds on Wall Street: Math, machines and wired markets. John Wiley and Sons, 2009.



From: Leinweber, David J. Nerds on Wall Street: Math, machines and wired markets. John Wiley and Sons, 2009.

#### Why You Should THROW OUT Your MICTOWAYS TODAY!

- 1. THEY PROVIDE UNNECESSARY DAILY EXPOSURE TO RADIATION
- 2. THEY CREATE CARCINOGENIC COMPOUNDS IN CERTAIN FOODS
- 3. THEY DESTROY THE NUTRIENT VALUE OF YOUR FOOD
- 4. MICROWAVES ARE UNSAFE FOR BABY'S MILK
- 5. HAZARDOUS CHANGES HAVE BEEN FOUND IN THE BLOOD OF INDIVIDUALS CONSUMING MICROWAVED FOODS



### There are lies. . .

### There are damn lies. . .

### And then there are. . .

Abstract -

Send to: -

Lancet. 1998 Feb 28;351(9103):637-41.

#### Ileal-lymphoid-nodular hyperplasia, non-specific colitis, and pervasive developmental disorder in children.

Wakefield AJ<sup>1</sup>, Murch SH, Anthony A, Linnell J, Casson DM, Malik M, Berelowitz M, Dhillon AP, Thomson MA, Harvey P, Valentine A, Davies SE, Walker-Smith JA.

Author information

#### Retraction in

Retraction--Ileal-lymphoid-nodular hyperplasia, non-specific colitis, and pervasive developmental disorder in children. [Lancet. 2010]

#### Partial retraction in

Retraction of an interpretation. [Lancet. 2004]

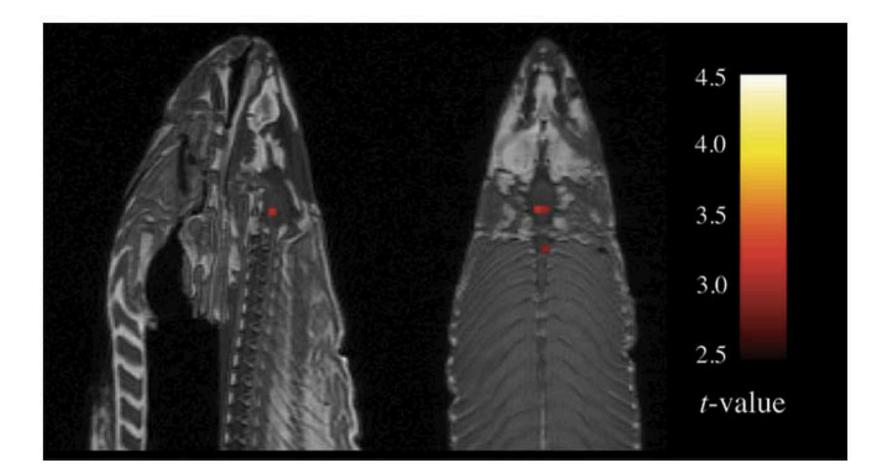
#### Abstract

BACKGROUND: We investigated a consecutive series of children with chronic enterocolitis and regressive developmental disorder.

**METHODS:** 12 children (mean age 6 years [range 3-10], 11 boys) were referred to a paediatric gastroenterology unit with a history of normal development followed by loss of acquired skills, including language, together with diarrhoea and abdominal pain. Children underwent gastroenterological, neurological, and developmental assessment and review of developmental records. Ileocolonoscopy and biopsy sampling, magnetic-resonance imaging (MRI), electroencephalography (EEG), and lumbar puncture were done under sedation. Barium follow-through radiography was done where possible. Biochemical, haematological, and immunological profiles were examined.

FINDINGS: Onset of behavioural symptoms was associated, by the parents, with measles, mumps, and rubella vaccination in eight of the 12 children, with measles infection in one child, and otitis media in another. All 12 children had intestinal abnormalities, ranging from lymphoid nodular hyperplasia to aphthoid ulceration. Histology showed patchy chronic inflammation in the colon in 11 children and reactive ileal lymphoid hyperplasia in seven, but

### High dimensional data - lies with statistical significance and convinc



### Computers perform better than humans, but make *different* mistakes



[x] Human [ ] Not a human



[x] Human [ ] Not a human **Thanks! Questions?** 

amaertens@cermonline.com

Green Toxicology @ CAAT